

Districtwide Training on Medicaid Renewal #10

January 24, 2023





Presentation Overview

- Background on Medicaid Renewals
- Understanding the Renewal Timeline and "Grace Period"
- Key Messages for Beneficiaries and Stakeholders
- Using District Direct (with Training Videos)
- Communication and Outreach
- Next Steps



Each District Medicaid Renewal Outreach Meeting Has a Different Audience and Purpose



- The District is providing ~monthly <u>Stakeholder Trainings</u> on the District Direct enrollment process, updating addresses, and renewing Medicaid –<u>this is it</u>
 - Intended audience: Anyone who will help someone else with Medicaid coverage online
- The District is holding monthly Beneficiary-Focused Meetings on 'How Do I Renew My DC Medicaid Health Insurance" meetings—the 4th is 11:00 a.m on **Saturday, February 17, 2024**
 - Intended audience: Anyone who wants to renew their own Medicaid coverage
- The District is hosting <u>regular Community Stakeholder meetings such as this every other week</u> continuing every-other-Wednesday at 2:30 p.m. -**next is on <u>Wednesday</u>**, **January 31**, **2024**
 - Intended audience: Anyone who wants to learn about new updates or provide questions or comments
- To join any of these meetings if you are not already on the list, please email Medicaid.renewal@dc.gov



Medicaid Beneficiaries Have to Renew Their Coverage for the First Time in 3+ Years



- •In March 2020, CMS temporarily waived the need to renew Medicaid coverage.
- •Medicaid enrollment has increased ~20% since the start of the public health emergency –just over 300,000 District residents are now enrolled in Medicaid.
- •In December, Congress passed legislation ending the continuous eligibility requirement on March 31, 2023.
- •The District restarted Medicaid eligibility renewals beginning April 1, 2023 and have been contacting people monthly since
 - •These are distributed ~evenly over 12 months.
 - •Alliance and Immigrant Children's Program renewals started in July 2022.
- •DHCF is required to contact people via mail to renew their coverage –but if our address on file is outdated or does not work for someone, it creates a challenge.



Using District Direct to Update Addresses and Renew Coverage



- •Beneficiaries who are eligible for Medicaid through disability or age-related reasons (non-MAGI) are more likely to have to complete a renewal form
- •Eligibility for Medicaid, SNAP, TANF has moved to District Direct. Using it may be the best way to renew!
- •District Direct is available online or as a phone App.
- •You can use District Direct to update contact info and find when a beneficiary needs to renew.
- •Phone, mail, fax, and in person renewal options are also available.
 - •DHS Public Benefit Call Center, Option 5 (Medicaid Renewals): 202-727-5355
 - •DHS Service Centers —apply with a case worker or drop off applications
 - •Mail
 - Fax



Non-MAGI Renewal Form Timelines



- The District sends out most renewal forms for Non-MAGI groups <u>90 days</u> in advance based on their recertification end date:
 - Example: On January 1, 2024, a 90-Day renewal form notice was sent to Non-MAGI individuals who had a renewal due March 31, 2024. If the renewal is not received by the agency or the beneficiary is determined to be no longer eligible, Medicaid benefits will end April 1, 2024.
 - The District has given a month extension to non-MAGI beneficiaries to allow for more outreach
 - The grace period follows this
- Beneficiaries are encouraged to submit renewals upon receipt to avoid any delays in processing. Once the agency has received the renewal form the beneficiary will receive a notice informing them that the renewal has been received.
- If the agency needs additional verification, a request for information (RFI) notice will be mailed and all requesting verifications must be submitted by the designated due date. This will allow sufficient time for the agency to review and process the renewal.



The District Has a 90-Day Renewal Reinstatement Period for Those Who Do Not Return by Their End Date



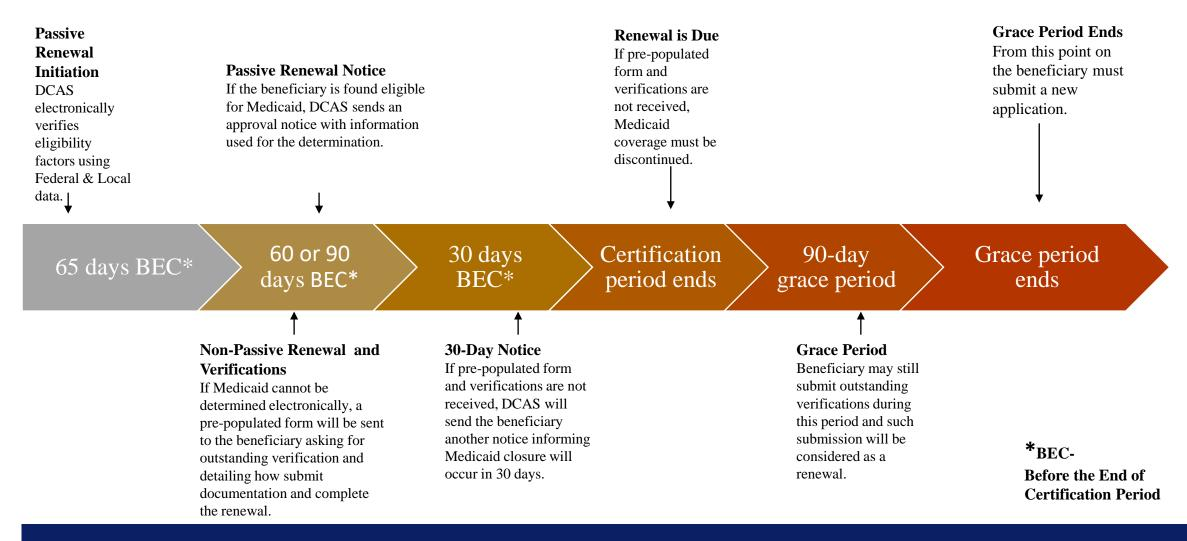
- There is a 90-day grace period for individuals who do not renew Medicaid ahead of their certification end date. The grace period allows additional time for individuals who fail to recertify timely in submitting their renewal.
- If the beneficiary is determined eligible for continued coverage, coverage will retroactively go back to the certification end date. If a provider provides care in this period, they will be reimbursed -if the individual recertifies within the grace period.
- Individuals can recertify their coverage in District Direct, mail, service center, fax, etc. by submitting their renewal form or completing a renewal online up to 90 days after their recertification end date.
- Individuals attempting to recertify their coverage after 90 days following their recertification end date will be required to **submit a new application**.
 - The grace period for the October cohort ends on 1/31; From 2/1/24 and forward, this cohort will be required to submit a new application to reactivate their benefits.

Government of the District of Columbia





Example Passive & Non-Passive Renewal Timeline



Government of the District of Columbia



Key Messaging for Beneficiaries: Don't Wait to Update! Act Now! Stay Covered!

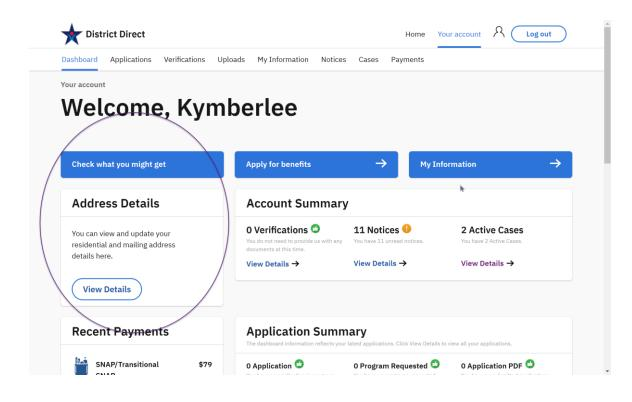


What Beneficiaries Can Do Right Now

- <u>Don't Wait to Update!</u>: Update your contact information by logging into District Direct. If DHCF does not have the proper contact information, you will not receive notice of the need to renew your coverage through the mail or other means!
- Check Your Mail: DHCF will mail you a letter about your Medicaid, Alliance, or ICP coverage. This letter will also let you know when it's time to complete your renewal.

What To Do After Receiving Your Renewal Notice

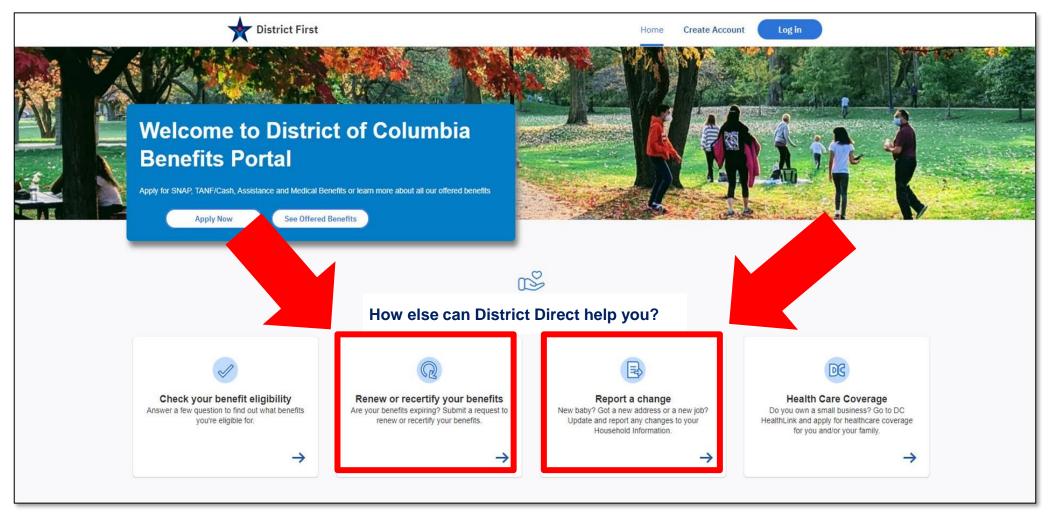
Act Now. Stay Covered!: Complete your renewal by using districtdirect.dc.gov, visit a Service Center, or fill out the form and mail/fax/drop at Service Center immediately to help avoid a gap in your coverage.





District Direct's Interface Emphasizes Starting an Account or Checking on an Applications





Government of the District of Columbia



DHCF Created Tutorial Videos to Assist with Using District Direct



Can be found at https://dhcf.dc.gov/medicaid-renewal

Use Email Address
to recover your password



Beneficiaries Have a Variety of Methods to Submit Renewals



Medicaid beneficiaries may submit their completed renewals:

- □ <u>Online</u>: District Direct allows beneficiaries to complete their renewal, report changes, submit verifications, and view notices online or through the mobile app. Beneficiaries may visit https://districtdirect.dc.gov/ or download the mobile app through the Apple App Store or Google Play. Please encourage beneficiaries to complete their renewal online!
- **By Phone**: Call Center (202) 727-5355
- ☐ <u>Mail</u>

Department of Human Services | Economic Security Administration

Case Record Management Unit

P.O. Box 91560 Washington, DC 20090

- ☐ <u>In-person</u>- Visit a Case Worker or Drop-off at a Service Center
- □ Fax at (202) 671-4400

Government of the District of Columbia



DHCF is Working with The Health Benefits Exchange and DC Health Link to Ensure Continuity and Access of Health Coverage



- <u>DC Health Link:</u> DC Health Link is the health care exchange program in the District of Columbia ensuring access to quality and affordable health care to all DC residents. DC Health Link, coordinates benefits and create a "no-wrong-door" environment for District residents seeking help with insurance coverage and costs.
- Relationship with Medicaid Renewal: DC Health Link can find health coverage if a beneficiary no longer qualifies for Medicaid but may quality for other health plans
 - DC Health Link may also the first place some beneficiaries go to find or renew coverage





DC Health Link: https://www.dchealthlink.com/

Your Home for Quality Affordable Health Insurance



Individual & Family Marketplace through DC Health Link

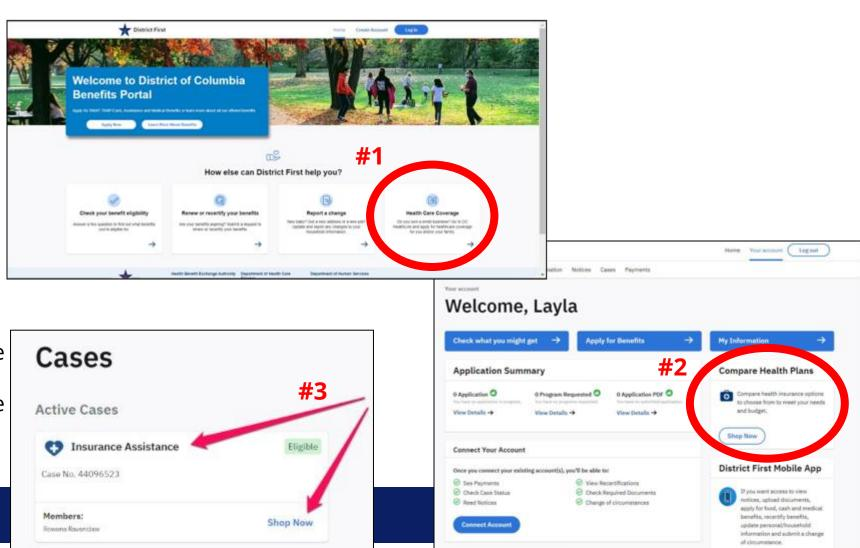




How to get to DC Health Link from your District Direct account

There are 3 ways to redirect to DC Health Link from your District Direct account:

- From the District Direct home page, you will get to dchealthlink.com
- 2) Select 'Shop Now' in the 'Compare Health Plans' tile to get to our Plan Match Tool
- 3) If you are determined for 'Insurance Assistance' or 'Unassisted Qualified Health Plan', select 'Shop Now' to be directed to your DC Health Link account to enroll





Next Steps



- The District is holding bi-weekly Community Meetings on Medicaid Renewal online. The next one
 is Wednesday, January 31 at 2:30 pm.
- The District is holding "How Do I Renew My DC Medicaid Health Insurance?" meetings online on Medicaid Renewal monthly- the next meeting is Saturday, February 17 at 11:00 am.
- The District is holding monthly trainings on Medicaid Renewal in a virtual environment. This is the ninth of the series and the next one will take place in January
- Email questions and feedback or your request to join regular meetings to medicaid.renewal@dc.gov.
- Visit https://dhcf.dc.gov/medicaid-renewal to learn more
- Start identifying beneficiaries that need assistance and help them update their information/renew their coverage.



Questions and Feedback



